Total Experiencing	
Homelessness	

New Clients Experiencing Homelessness Increase in Income

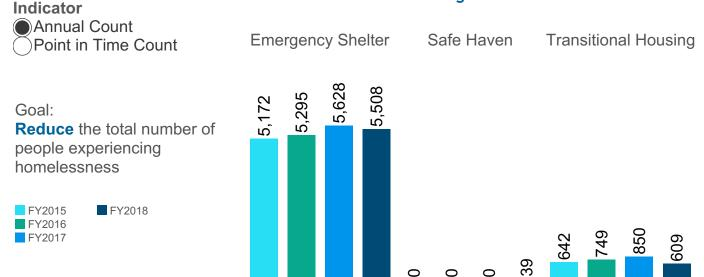
Number of People Experiencing Homelessness



Nebraska- Omaha, Council Bluffs CoC

Annual Count Percent Change: -6.4% to 7.0%

FY2015 FY2016 FY2017 FY2018 FY2015 FY2016 FY2017 FY2018 FY2015 FY2016 FY2017 FY2018



? 🗘

Total Experiencing
Homelessness

New Clients Experiencing Homelessness Exits to Permanent Housing

New Clients Entering Homelessness

Nebraska- Omaha, Council Bluffs CoC



Metric 5a: Newly homeless clients entering ES, SH, and **TH projects**

3,752

Shelter entries percent change: -7.55% to 12.37% Metric 3,339 Metric 5a: Newly homeless clients entering ES, SH, and TH projects Metric 5b: Newly homeless persons entering ES, SH, TH, and PH projects Goal: Decrease the total number of new clients entering homelessness FY2015 FY2017 FY2018

FY2016

?



3,774

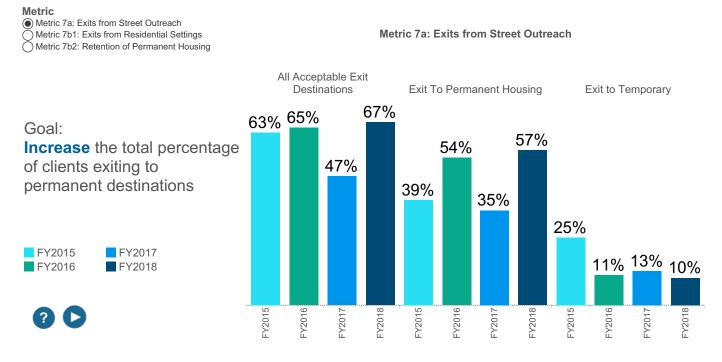
Total Experiencing	
Homelessness	

New Clients Experiencing Homelessness Exits to Permanent Housing

Length of Homelessness Increase in Income

Clients Exiting to Successful Destinations



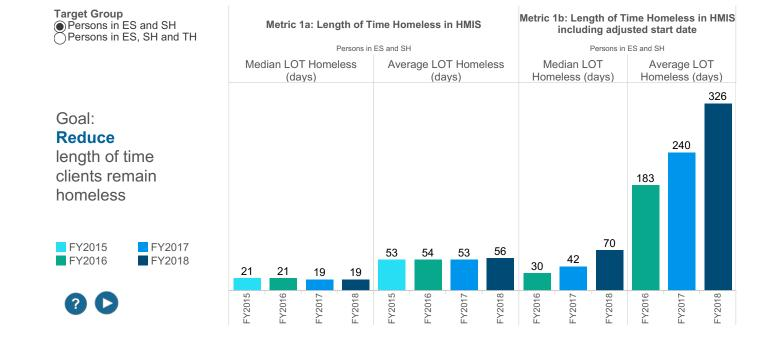


Total Experiencing	
Homelessness	

New Clients Experiencing Homelessness Length of Homelessness Increase in Income

Length of Homelessness



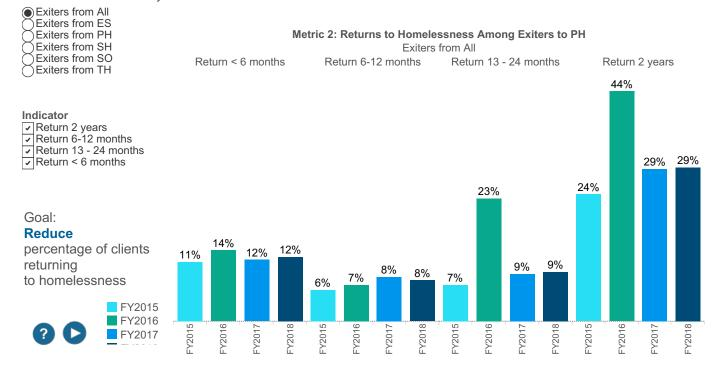


Total Experiencing
Homelessness

New Clients Experiencing Homelessness Exits to Permanent Housing Length of Homelessness Increase in Income

Returns to Homelessness within 2 Years





Total Experiencing	
Homelessness	

New Clients Experiencing Homelessness

Increasing Income for Stayers and Leavers

Institute for Community Alliances

